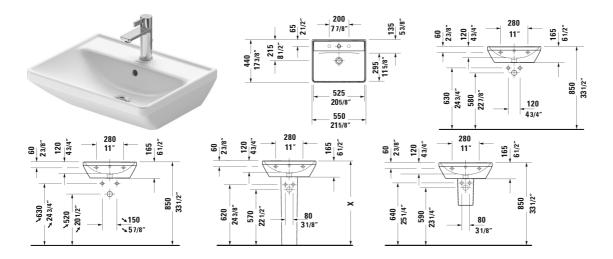
DURAVIT

D-Neo Washbasin # 2366550000 / 2366550060

|< 21 5/8" Inch >|



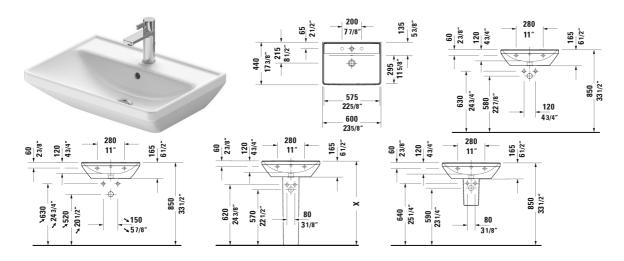
Washbasin	Dimension	Weight	Order number
with overflow, with faucet deck, undersic hardware included, wall-mounted, 21 5/			
Colors			
00 White			
Variant			
•	21 5/8" x 17 3/8" Inch	34.8 lb	2366550000
Ø	21 5/8" x 17 3/8" Inch	34.8 lb	2366550060
time to come.	erGliss surface finish will remain clean and attra a "1" as eleventh digit to the model number.	active-looking for	a long
time to come.		active-looking for	a long

All drawings contain the necessary measurements which are subject to standard tolerances. They are stated in inch & mm and are nonbinding. Exact measurements, in particular for customized installation scenarios, can only be taken from the finished ceramic piece.

DURAVIT

D-Neo Washbasin # 2366600000 / 2366600060

|< 23 5/8" Inch >|



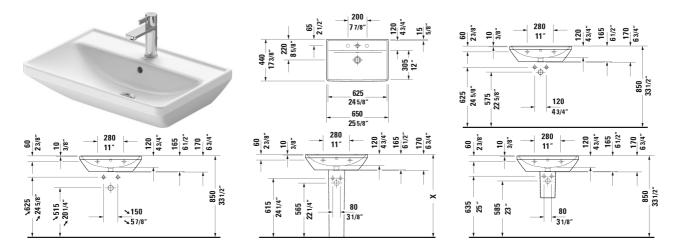
Washbasin	Dimension	Weight	Order number
with overflow, with faucet deck, unders hardware included, wall-mounted, 23 5			
Colors			
00 White			
Variant			
•	23 5/8" x 17 3/8" Inch	39.2 lb	2366600000
×	23 5/8" x 17 3/8" Inch	39.2 lb	2366600060
time to come.	derGliss surface finish will remain clean and attra a "1" as eleventh digit to the model number.	active-looking for a	a long
time to come.		active-looking for a	a long

All drawings contain the necessary measurements which are subject to standard tolerances. They are stated in inch & mm and are nonbinding. Exact measurements, in particular for customized installation scenarios, can only be taken from the finished ceramic piece.



D-Neo Washbasin # 2366650000 / 2366650060

|< 25 5/8" Inch >|



	Dimension	Weight	Order number
with overflow, with faucet deck, undersid hardware included, wall-mounted, 25 5/			
Colors			
00 White			
Variant			
•	25 5/8" x 17 3/8" Inch	43.2 lb	2366650000
8	25 5/8" x 17 3/8" Inch	43.2 lb	2366650060
× 			2366650060
time to come.	erGliss surface finish will remain clean and attra "1" as eleventh digit to the model number.	active-looking for	a long
time to come.		active-looking for	a long

All drawings contain the necessary measurements which are subject to standard tolerances. They are stated in inch & mm and are nonbinding. Exact measurements, in particular for customized installation scenarios, can only be taken from the finished ceramic piece.