## 23 824

## **LINEARE**<sup>TM</sup>

## Pure Frende an Wasser

## SINGLE HOLE SINGLE-HANDLE XS-SIZE BATHROOM FAUCET 4.5 L/MIN (1.2 GPM)

## STANDARD SPECIFICATION:

- GROHE SilkMove®
- GROHE StarLight®
- GROHE EcoJoy™
- GROHE QuickFix® Plus installation
- GROHE AquaGuide adjustable aerator 20°-40°
- 7 3/8" Faucet height (open position)
- 6 1/8" Faucet height (closed position)
- 4 3/16" Spout reach
- 3 3/4" Aerator height
- · Solid brass construction with metal lever
- 23 1/2" Nylon brained flex hoses
- CALGreen/CEC compliant
- 4.5 L/min (1.2 gpm) (WaterSense)



### **PRODUCT FEATURES:**



GROHE StarLight®



GROHE SilkMove®



GROHE EcoJoy™



GROHE QuickFix®

### **CERTIFICATIONS:**





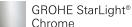




- ADA
- WaterSense
- · CEC Certified
- Low Lead Certified
- CALGreen Compliant
- Energy Policy Act of 1992
- NSF 61
- NSF 372
- CSA B125.1
- ASME A112.18.1
- · Complies with lead plumbing laws

### **AVAILABLE FINISHES:**

2382400A



Chrome

23824ENA



NOTE: Install this product according to the installation guide. ADA, CSA compliant when installed to the specific requirements of these regulations.



## **LINEARE**<sup>TM</sup>



# SINGLE HOLE SINGLE-HANDLE XS-SIZE BATHROOM FAUCET 4.5 L/MIN (1.2 GPM)

## **TECHNICAL DATA:**

Product Height 6-1/8 in

Product Length 6 in

Product Width 1-3/4 in

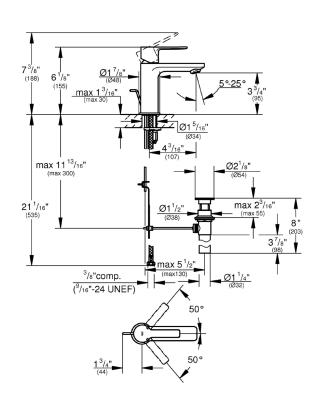
Fitting Spout Height 3-3/4 in

Fitting Spout Reach 4-3/16 in

Fitting Handle Height 6-1/8 in

GPM (Min)-GPM (Max) 4.5 L/min (1.2 gpm)°

Fitting No of Holes Required 1

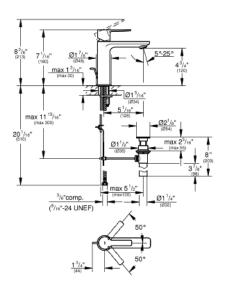


MODEL # 2379400A



















## **Product Description:**

LINEARE

Single-Handle Bathroom Faucet S-Size

## Standard Specification:

- Single hole installation
- Metal lever handle
- GROHE SilkMove 1.1" (28 mm) ceramic cartridge
- With temperature limiter
- GROHE StarLight chrome finish
- Includes waste-set drain assembly
- GROHE AquaGuide adjustable flow control
- Flexible hose connections
- GROHE QuickFix installation system

### Applicable Codes & Standards:

- Energy Policy Act of 1992
- NSF 61
- ASME A112.18.1/CSA B125.1
- US Federal and State material regulations
- EPA WaterSense®
- ICC/ANSI A117.1

#### Color:

□ 2379400A StarLight Chrome